

# Year 6 SATs 2024 Presentation for Parents, Carers & Guardians

# What are the SATs?

- SATs are the Standardised Assessment Tests that are given to children at the end of Key Stage 2.
- The SATs take place over four days, starting on Monday 13<sup>th</sup> May ending on Thursday 16<sup>th</sup> May.
- The SATs papers consist of:
  - Grammar, punctuation and spelling (paper 1: GPS) Monday 13<sup>th</sup> May
  - Grammar, punctuation and spelling (paper 2: Spelling) Monday 13th May
  - Reading Tuesday 14<sup>th</sup> May
  - Maths (paper 1: Arithmetic) Wednesday 15<sup>th</sup> May
  - Maths (paper 2: Reasoning) Thursday 16th May
  - Maths (paper 3: Reasoning) Thursday 16<sup>th</sup> May
- Writing is assessed using evidence collected throughout Year 6. There is no Year 6 SATs writing test.

The key stage 2 tests will be taken on set dates unless your child is absent, in which case they may be able to take them up to 5 school days afterwards.

# When and how the SATs are completed

- The tests take place during normal school hours, under exam conditions.
- Children are not allowed to talk to each other from the moment the assessments are handed out until they are collected at the end of the test.
- After the tests are completed, the papers are sent away to be marked externally.
- The results are then sent to the school in July.
- Each test lasts no longer than 60 minutes:
  - Spelling, punctuation and grammar (paper 1: Grammar/ Punctuation) 45 minutes
  - Spelling, punctuation and grammar (paper 2: Spelling) 15 minutes
  - Reading 60 minutes
  - Maths (paper 1: Arithmetic) 30 minutes
  - Maths (paper 2: Reasoning) 40 minutes
  - Maths (paper 3: Reasoning) 40 minutes

# Specific arrangements for SATs

Children with additional needs (who have similar support as part of day-to-day learning in school) may be allotted specific arrangements, including:

- Additional (extra) time;
- Tests being opened early to be modified;
- An adult to scribe (write) for them;
- Using word processors independently;
- An adult to read for them (including a translator);
- The use of prompts or rest breaks;
- Arrangements for children who are ill or injured at the time of the tests.

If your child has been allocated any of the above, we will advise you separately.

Pupils with an EHCP are automatically allowed up to 25% additional time (except for the spelling paper, which is not strictly timed). Pupils who use the modified large print or braille versions of the tests are automatically allowed up to 100% additional time.

# The results

Tests are marked externally. Once marked, the tests will be given the following scores:

- A raw score (total number of marks achieved for each paper);
- A scaled score (see below);
- A judgement on if the National Standard has been met.

After marking each test, the external marker will convert the raw score to a scaled score. Even though the tests are made to the same standard each year, the questions must be different. This means the difficulty of the tests may vary. Scaled scores ensures an accurate comparison of performance over time.

Scaled scores range from 80 to 120.

A scaled score of 100 or more shows the pupil is meeting the National Standard.

# Grammar, Punctuation and Spelling: Monday 13th May

Grammar, punctuation and spelling consists of two papers.

- Paper 1 focuses on all three elements (grammar, punctuation and spelling or GPS).
   The paper lasts for 45 minutes.
- Paper 2 consists of a spelling test only. It should take approximately 15 minutes, although this is not a set amount of time (pupils should be given as much time as they need to complete the test).

# Grammar, Punctuation and Spelling: Paper 1 (GPS)

The children will have been working hard with their class teacher on developing and securing their knowledge of the technical vocabulary needed in this test.

## This test focuses on:

- Grammatical terms/ word classes;
- Functions of sentences;
- Combining words, phrases and clauses;
- Verb forms, tenses and consistency;
- Punctuation;
- Vocabulary;
- Standard English and formality.

This test requires a range of answer types but does not require longer formal answers.

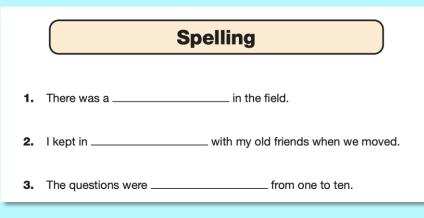
# Grammar, Punctuation and Spelling: Paper 1 (GPS)

E	xampl	e questions:		
1	Which ser	ntence is a <b>command</b> ?		
		Tick <b>one</b> . y race will be next.		
		ast as you can.	39 Complete the sentence below with an appropriate subordinating conjunction.	
	I know y	ou can win this race.	e.g. Although, while football is his favourite sport, James also enjoys watching tennis on TV.	1 mark
	49	Rewrite the sentence below in the <b>passive</b> . Remember to punctuate your answer correctly. The Romans invaded Britain over two thousand years e.g. Over two thousand years ago was invaded by the Romans.		8
				Ũ

# Grammar, Punctuation and Spelling: Paper 2 (spelling)

Paper 2 is a shorter paper that focuses solely on spellings.

Example questions:



#### 2023 Spelling script

Spelling 1: The word is lamb. There was a **lamb** in the field. The word is **lamb**.

Spelling 2: The word is touch. I kept in touch with my old friends when we moved. The word is touch.

Spelling 3: The word is numbered. The questions were **numbered** from one to ten. The word is **numbered**.

# Reading: Tuesday 14<sup>th</sup> May


There is one reading test that lasts for 60 minutes.

The test is designed to measure if the children's comprehension of age-appropriate reading material meets the national standard. There are three different set texts for children to read. These could be any combination of non-fiction, fiction and/ or poetry.

## The test covers the following areas (known as Content Domains):

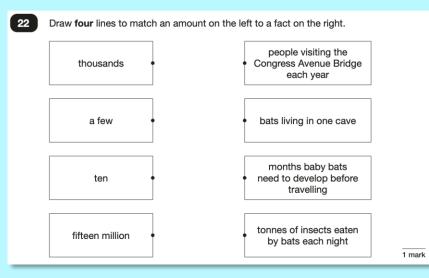
- Give/ explain the meaning of words in context;
- Retrieve and record information/ identify key details from fiction and non-fiction;
- Summarise main ideas from more than one paragraph;
- Make inferences from the text/ explain and justify inferences with evidence from the text;
- Predict what might happen from details stated and implied;
- Identify/ explain how information/ narrative content is related and contributes to meaning as a whole;
- Identify/ explain how meaning is enhanced through choice of words and phrases;
- Make comparisons within the text.

The reading SATs paper requires a range of answer styles.

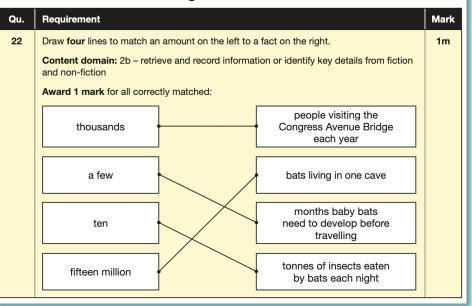


lu.	Requirement	Mark
1	Look at the first paragraph.	Up to
	How can you tell Priya was feeling nervous?	2m
	Write <b>two</b> ways.	
	Content domain: 2d – make inferences from the text or explain and justify inferences with evidence from the text	
	Award 1 mark for reference to any of the following, up to a maximum of 2 marks:	
	1. Priya's heart beating fast, e.g.	
	Priya's heart started to race	
	<ul> <li>her heart was beating really quickly.</li> </ul>	
	2. Priya taking a deep breath / trying to calm herself down, e.g.	
	she took a deep breath	
	Priya was trying to calm herself	
	• she must be nervous because she needs to calm down.	
	3. Priya telling herself there is nothing to worry about, e.g.	
	<ul> <li>she tells herself it must be something harmless</li> </ul>	
	she tries to reassure herself.	
	4. Priya waking with a start, e.g.	
	• she woke with a start.	

# Example questions: Based on text 2: Bats Under the Bridge



#### Section 2: Bats Under the Bridge



# Example questions: 3 mark question

38

Look at the paragraph beginning: *Innis sat up...* to the end of the text.

Innis meets the boy. What do you learn about the boy's personality?

Give two things, using evidence from the text to support your answer.

Personality	Evidence

#### Section 3: A Howl at Dusk

u.	Requirement				
8	Look at the paragraph beginning: Innis sat up to the end of the text.				
	Innis meets the boy. What do you learn about the boy's personality?				
	Give two things, using evidence from the text to support your answer.				
	Content domain: $2d$ – make inferences from the text or explain and justify inferences with evidence from the text				
	Award 3 marks for two acceptable points, at least one with evidence.				
	Award 2 marks for either two acceptable points, or one acceptable point with evidence.				
	Award 1 mark for one acceptable point.				
	Acceptable points (personality)	Likely evidence			
	<ol> <li>he is unfriendly / rude / surly</li> </ol>	<ul> <li>unfriendly eyes</li> <li>'What's it to you?'</li> <li>strode off without another word</li> <li>didn't bother to look at Innis whilst replying</li> <li>he didn't look at him when he replied.</li> </ul>			
	2. he is independent / brave / calm	<ul> <li>he was on his own</li> <li>not concerned he might be walking towards the wolf</li> <li>he didn't seem to be shocked that there was a wolf about.</li> </ul>			
	3. he is curious	<ul> <li>the only questions asked were about wolves</li> <li>'How far?'</li> <li>'Where exactly?'</li> <li>he stops when Innis mentions the wolf.</li> </ul>			
	<ol> <li>he is mysterious / strange</li> </ol>	<ul> <li>he doesn't talk much</li> <li>he wiped the snow off, turned and strode off</li> <li>he appeared out of nowhere</li> <li>he didn't tell Innis much about himself.</li> </ul>			
	5. he is secretive / defensive	<ul> <li>he didn't tell Innis anything about himself</li> <li>strode off without another word</li> <li>'What's it to you?'</li> </ul>			
	6. he is determined / single-minded / self-centred	<ul> <li>was only interested in the wolf</li> <li>strode off without another word</li> <li>he only paid attention to what he was interested in</li> <li>he only interacted when he realised that Innis had useful information.</li> </ul>			

13

Since the current testing formation for the SATs began in 2016, there has been a tendency for three types of questions to be the most popular.

## In the 2023 Reading SATs paper,

- 18% of marks could be gained from answering questions involving giving and explaining the meaning of words in context;
- 32% of marks could be gained from answering questions involving retrieving and recording information or identifying key details from a text;
- 46% of marks could be gained from answering questions involving making inferences from a text and justifying inferences with text evidence.

When reading with your child at home try focusing on these types of questions.

# Maths: Wednesday 15th May and Thursday 16th May

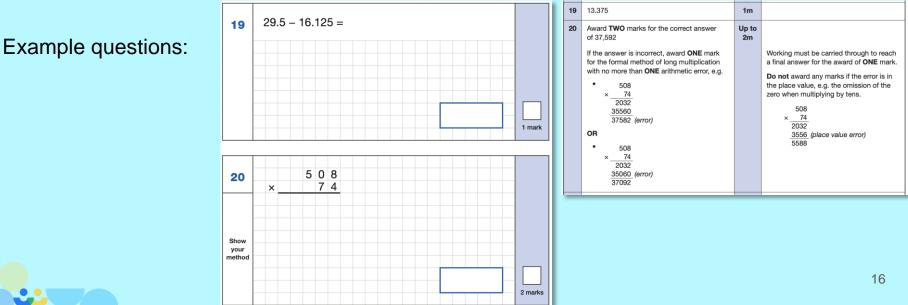
The maths assessments consist of three tests.

- Paper 1: Arithmetic (30 minutes) Wednesday 15<sup>th</sup> May
- Paper 2: Reasoning (40 minutes) Wednesday 15<sup>th</sup> May
- Paper 3: Reasoning (40 minutes) Thursday 16<sup>th</sup> May

# Maths Paper 1 (Arithmetic)

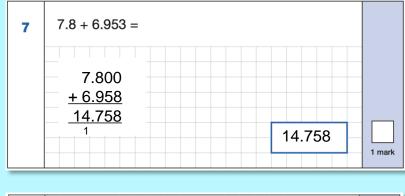
The maths arithmetic paper has a total of 40 marks and lasts for 30 minutes.

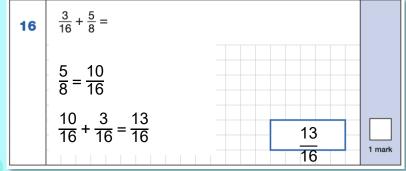
The test covers the four operations (addition, subtraction, multiplication, division, including order of operations requiring BIDMAS), percentages of amounts and calculating with decimals and fractions.

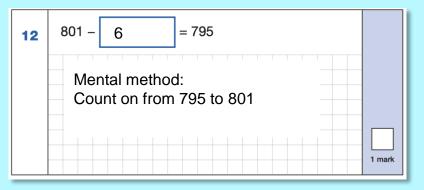


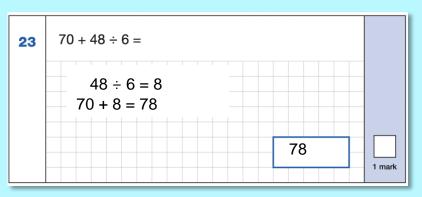
# Maths Paper 1 (Arithmetic)

#### Example 1 mark questions:



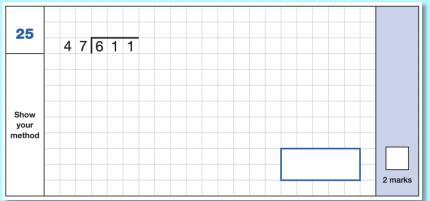






# Maths Paper 1 (Arithmetic)

## Example 2 mark question:



of 13	ks for the correct answer	Up to 2m	
If the answer is in			
for the formal me more than <b>ONE</b> a • long division $\frac{15}{47}$ $\frac{611}{611}$ $-\frac{470}{260}$ $-\frac{235}{25}$ <b>OR</b> $\frac{18}{47}$ $\frac{611}{611}$ $-\frac{470}{141}$ $-\frac{141}{0}$ • short divisio	arithmetic error, i.e. a algorithm, e.g. $\frac{25}{(error)}$ (error) $10 \times 47$ $3 \times 47$ n algorithm, e.g. 5r 6 (error)		Working must be carried through to reach a final answer for the award of <b>ONE</b> mark. Short division methods <b>must</b> be supported by evidence of appropriate carrying figures to indicate the use of a division algorithm, and be a complete method. The carrying figure <b>must</b> be less than the divisor.

# Maths Papers 2 and 3 (Reasoning)

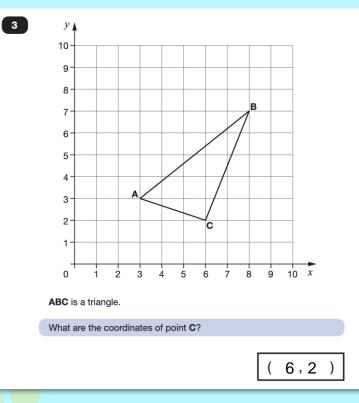
Paper 2 will take place on Wednesday 15<sup>th</sup> May and paper 3 will take place on Thursday 16<sup>th</sup> May. These tests have a total of 35 marks each and lasts for 40 minutes each.

These papers require children to demonstrate their mathematical knowledge and skills, as well as their ability to solve problems and their mathematical reasoning. They cover a wide range of mathematical topics from key stage 2 including,

- Number and place value (including Roman numerals);
- The four operations;
- Geometry (properties of shape, position and direction);
- Statistics;
- Measurement (length, perimeter, mass, volume, time, money);
- Algebra;
- Ratio and proportion;
- Fractions, decimals and percentages.

# Maths Papers 2 (Reasoning)

## Example questions:

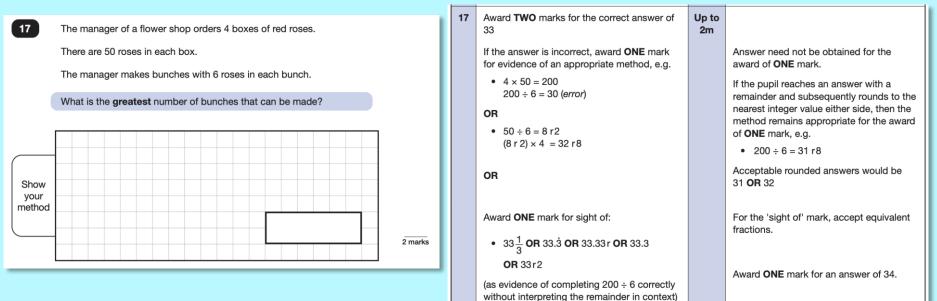


1 mark

8	In 2012, there were <b>24,372</b> schools in the Uni	ited Kingdom.	
(	Round the number of schools to the nearest		
		24,400	1 mark


# Maths Papers 2 (Reasoning)

#### Example questions:



# Maths Papers 3 (Reasoning)

#### Example questions:



- Award **ONE** mark for an explanation that recognises that 32 is not a multiple of 3, e.g.
  - 32 is not in the 3× table
  - 32 ÷ 3 = 10 r2 or 10.66 (which are not whole numbers)
  - if you count in multiples of 3 from 0, you won't get 32
  - 3 + 2 = 5, 5 is not a multiple of 3 so he is wrong.

#### OR

9

For a description that includes one or both of the multiples of 3 either side of 32, e.g.

- if you do 10 × 3 = 30 and 11 × 3 = 33 there is no 32
- 10 × 3 = 30 and 32 is 2 away.

**Do not** accept responses that restate the question, e.g. Jack is not correct because if you multiply 3 by any whole number you will not get 32.

**Do not** accept vague or incomplete explanations, e.g.

- If you multiply by 3 you will get 30, not 32
- 3, 6, 9, 12, 15, 18, 21, 24, 27, 30, 33
- 32 is not a factor of 3

1m

**Do not** accept explanations which include incorrect mathematics or incorrect information relevant to the explanation.

# Maths Papers 3 (Reasoning)

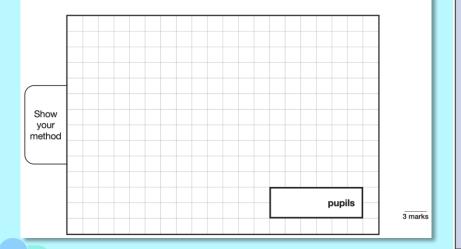
#### Example question:

21 There are 25 classes in a school.

Each class has 34 pupils.

62% of all the pupils play a sport after school.

What number of pupils do not play a sport?



Qu.	Requirement	Mark	Additional guidance
21	Award <b>THREE</b> marks for the correct answer of 323 Award <b>TWO</b> marks for:	Up to 3m	A misread of a number may affect the award of marks. No marks are awarded if there is more than one misread or if the mathematics is simplified.
	<ul> <li>An incorrect answer with evidence of an appropriate complete method with no more than one arithmetic error, e.g.</li> </ul>		<b>TWO</b> marks will be awarded if an appropriate method with the misread number is followed through correctly.
	$ \begin{array}{r} 25 \\ \times \underline{34} \\ 100 \\ \underline{750} \\ 950 \ (error) \end{array} $		<b>ONE</b> mark will be awarded for evidence of an appropriate method with the misread number followed through correctly with no more than one error.
	62% of 950 = 589 950 - 589 = 361 <b>OR</b>		Within an appropriate method, if the pupil has rounded appropriately with no more than one arithmetic error, the pupil may be awarded <b>TWO</b> marks.
	<ul> <li>34 × 25 = 950 (error)</li> <li>95 × 3 = 285</li> <li>9.5 × 8 = 76</li> <li>285 + 76 = 361</li> </ul>		
	OR		
	<ul> <li>sight of 527 (as evidence of calculating 62% of 850)</li> </ul>		
	<ul> <li>Award ONE mark for:</li> <li>evidence of an appropriate method with more than one error.</li> </ul>		Answer need not be obtained for the award of <b>ONE</b> mark.
	OR		

 sight of 850 (as evidence of the multiplication step completed correctly)

# Supporting your child in preparing for the SATs

Firstly, a positive attitude goes a long way. Give them as much encouragement and support as you can (but we don't need to tell you that)! Tips:

- Don't use past papers as they are used in school to prepare the children.
- Attend any SATs meetings at school (or read any literature sent home).
- Talk to your child's class teacher if you have any concerns rather than worry your child.
- Encourage your child to talk to their teacher or a trusted adult (including yourself) about their anxieties. Don't forget that a small amount of anxiety is normal and not harmful.
- Give your child a quiet, distraction free space to complete homework or study.
- Give your child time to go outside and reduce screen time.
- Ensure your child is eating and drinking well and getting a good amount of sleep.
- Plan something nice and fun for the weekends before and after SATs. This will help them to relax before the SATs and give them something to look forward to after.

# Supporting your child in preparing for the SATs

Further tips:

- Create a revision timetable that works for you and your child. For some families, 10 to 20 minute activities over a few days works best. For others, a longer study session one day a week might be better.
- Keep revision light. Going over key skills (times tables, real world mental maths as you are shopping or cooking) is a good way to keep revision light.
- Make good use of the 10-minute test books that I have been sending home for homework; have a good look at what your child is doin!
- As we said before, avoid using past papers. There are plenty of free or inexpensive SATs practice materials for parents available.
- If you're looking to support your child further with maths at home, there are lots of good websites with free Year 6 revision resources. I have recently introduced them to Satsy McSatsface! <a href="https://www.mathswithamouse.co.uk/satsy-mcsatsface-revision">https://www.mathswithamouse.co.uk/satsy-mcsatsface-revision</a>

# **Practise in school**

#### Your child has had plenty of practice.

All the children in Year 6 have been practising SATs-style questions over this year, whether in the classroom or using old papers.

Again, please do not use old SATs papers with your child (or ask their tutor not to) as these are used in school and it may give us a false impression, if they have already seen the questions!

#### Mock SATs week.

We are going to run a Mock SATs Week during the week commencing 29<sup>th</sup> April. We will try to run this as closely as possible to the "real thing", although we may not have all the adults available that we will be using from 13<sup>th</sup> May.

# Things to remember about SATs

#### SATs focus on what children know about Maths and English.

They will not reflect how talented they are at science, geography, art, PE..., and they certainly won't highlight all of their amazing personal characteristics.

#### SATs don't tell the whole story.

Their results will say if they did or did not meet a certain standard but not necessarily by what margin. These thresholds change each year according to the overall national performance, so what was classed as 'meeting the expected standard' this year might not be the same as last year. We may be able to provide you with more detailed feedback, once we receive the breakdown of the marks.

SATs are only four days out of a whole Primary School career. In reality, there's one or two papers each day that last 30 to 60 minutes.

# What to do if you are worried about your child

SATs often induce a certain degree of worry or anxiety but there is, of course, a tipping point.

## SATs anxiety should not:

- Affect a child's appetite
- Affect a child's sleep
- Affect a child's personality
- Induce panic, tears or disengagement from lessons or hobbies
- Be a reason not to attend school.

If any of the above are evident, SATs may be causing an excessive degree of anxiety and may benefit from some additional support. This isn't about removing the reality of SATs but rather equipping your 10 or 11 year old with the ability to cope better with the situation.

# What to do if you are worried about your child

#### Talk to us

Sometimes concerns present at home and not at school. If you notice a change in your child, talk to us so that everyone concerned can offer the support needed.

# Talk to your child

Talk to your child about what aspect of SATs concerns them the most. If you can help them pinpoint what is bothering them the most, you can take specific steps to help reassure them.

#### Encourage your child to talk to their teacher

SATs are obviously linked to school. Don't be surprised if your child would prefer seek reassurance from teachers over family members.

#### Try not to project your own anxieties or views about the SATs

Children can be very intuitive. If they see that you are anxious, this could add to their own anxieties. Similarly, if you don't believe in SATs, your child may reflect this view.

# Any questions?

# Advice for Year 6 children

- Listen to your teacher.
- The adults you work with all want you to do your best.
- Get plenty of sleep and eat well, this will help your brain.
- Read all the questions carefully. This can help you to avoid silly mistakes.
- Don't panic. There may be questions you think you can't answer. Take a deep breath. Read it again. You can always move on and go back to it later. It's often better to write something rather than nothing.
- Remember that the Year 6 SATs last for 4 days out of your whole life!

"Stay focused in class so you don't have loads of extra studying to do at home!" – Year 7 pupil's advice.